# Bachelor of Management Class of 2022 Graduate Employment


#### **EMPLOYMENT OVERVIEW**



of active job seekers found employment within 6 months of graduation







#### **TOP INDUSTRIES**









## **HOW JOBS WERE SECURED**

<b>63</b> %	Networking

**33%** Job Postings

**4%** Rehired from Co-op/Internship

Response rate: **81**% of graduating class Salary response rate: **73**% of employed graduates Collection period ends 6 months after convocation



dal.ca/mcs

# **FACULTY OF MANAGEMENT**

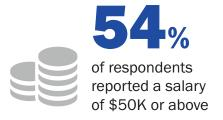
# Bachelor of Commerce Class of 2022 Graduate Employment

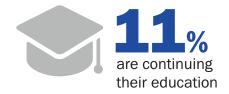
### **EMPLOYMENT OVERVIEW**



of active job seekers found employment within 6 months of graduation







#### **TOP INDUSTRIES**



# **HOW JOBS WERE SECURED**

<b>33</b> %	Job Postings
33%	Networking
33%	Rehired from Co-op/Internship

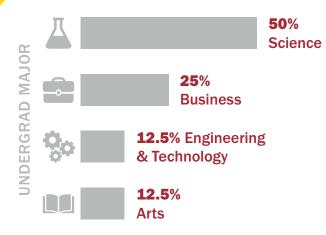
Response rate: **90**% of graduating class Salary response rate: **76**% of employed graduates Collection period ends 6 months after convocation



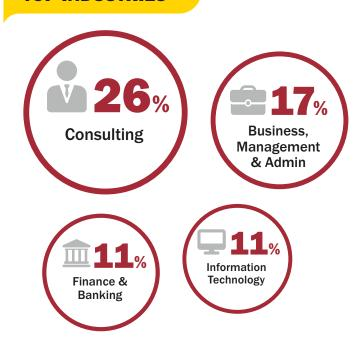
dal.ca/mcs

# Corporate Residency MBA Class of 2022 Graduate Employment

#### **CLASS PROFILE**



### **TOP INDUSTRIES**



#### EMPLOYMENT OVERVIEW



of active job seekers found employment within 6 months of graduation



\$68,872 average annual compensation



### **TOP WAYS JOBS WERE SECURED**

**50%** Networking

**30%** Rehired from Co-op/Internship

**17%** Job Postings

Response rate: **100**% of graduating class Salary response rate: **85**% of employed graduates Collection period ends 6 months after convocation



dal.ca/mcs